# NC Educators' Perspective – Mid-November edition

November 2017

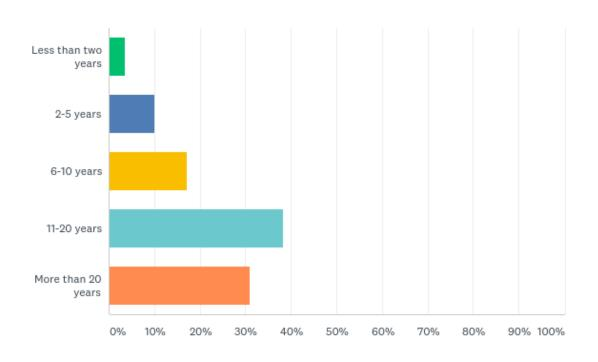
### 1678

**Total Responses** 

Date Created: Tuesday, November 07, 2017

Complete Responses: 1678

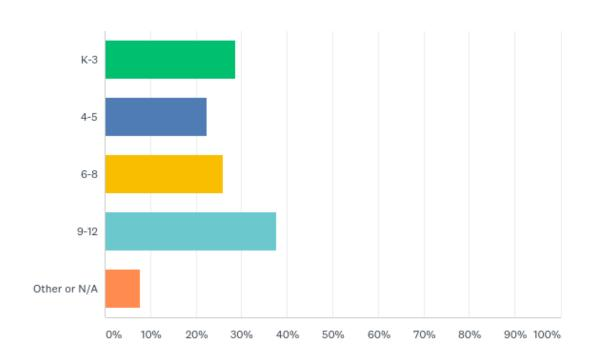
#### Q1: How long have you been teaching?



#### Q1: How long have you been teaching?

ANSWER CHOICES	RESPONSES	
Less than two years	3.58%	60
2-5 years	10.10%	169
6-10 years	17.08%	286
11-20 years	38.29%	641
More than 20 years	30.94%	518
TOTAL		1,674

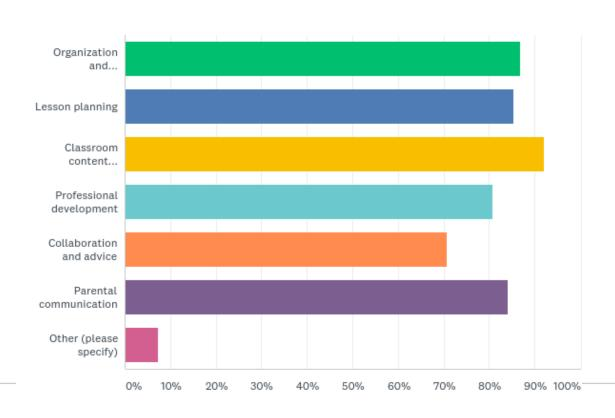
#### Q2: What grade(s) do you teach? (Check all that apply.)



#### Q2: What grade(s) do you teach? (Check all that apply.)

ANSWER CHOICES	RESPONSES	
K-3	28.67%	480
4-5	22.34%	374
6-8	25.87%	433
9-12	37.69%	631
Other or N/A	7.65%	128
Total Respondents: 1,674		

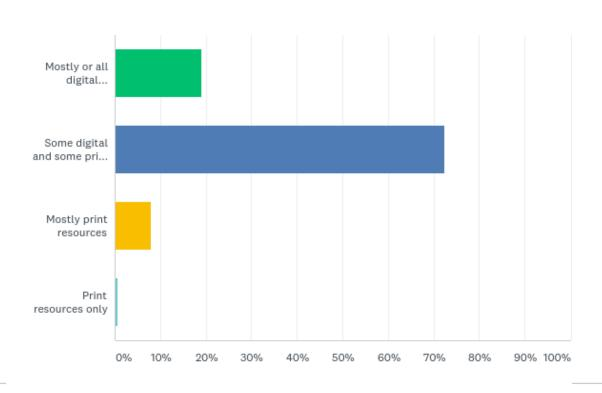
#### Q3: How do you use digital resources for work? (Check all that apply.)



#### Q3: How do you use digital resources for work? (Check all that apply.)

ANSWER CHOICES	RESPONSES	
Organization and communication	86.87%	1,455
Lesson planning	85.31%	1,429
Classroom content (videos, etc.)	92.00%	1,541
Professional development	80.72%	1,352
Collaboration and advice	70.75%	1,185
Parental communication	84.12%	1,409
Other (please specify)	7.34%	123
Total Respondents: 1,675		

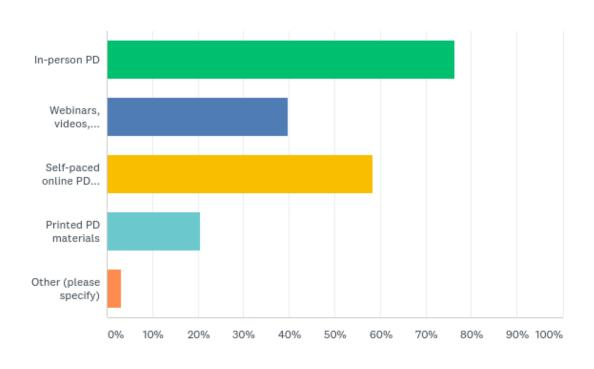
#### Q4: How you prefer to build lesson plans?



#### Q4: How you prefer to build lesson plans?

ANSWER CHOICES	RESPONSES	
Mostly or all digital resources	19.08%	315
Some digital and some print resources	72.32%	1,194
Mostly print resources	7.87%	130
Print resources only	0.73%	12
TOTAL		1,651

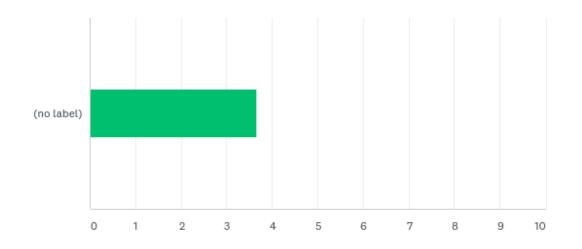
## Q5: How you prefer to receive professional development? (Check all that apply.)



## Q5: How you prefer to receive professional development? (Check all that apply.)

ANSWER CHOICES	RESPONSES	
In-person PD	76.37%	1,280
Webinars, videos, conference feeds	39.80%	667
Self-paced online PD modules	58.47%	980
Printed PD materials	20.53%	344
Other (please specify)	3.04%	51
Total Respondents: 1,676		

### Q6: How interested are you in receiving professional development from digital resources?



### Q6: How interested are you in receiving professional development from digital resources?

	NO INTEREST	VERY LITTLE INTEREST	MODERATE INTEREST	SOME INTEREST	HIGH INTEREST	TOTAL	WEIGHTED AVERAGE
(no label)	3.40% 57	10.02% 168	29.00% 486	30.85% 517	26.73% 448	1,676	3.67